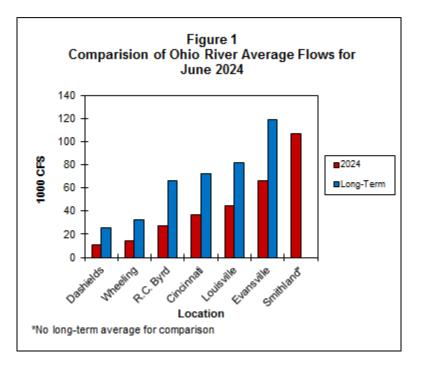
Monthly Quality Update June 2024



OHIO RIVER VALLEY WATER SANITATION COMMISSION 5735 Kellogg Avenue, Cincinnati, Ohio 45230 (513) 231-7719 Fax (513) 231-7761

Flows

Average flows at seven Ohio River locations are displayed below. At each location the June 2024 average flow (black bar) is contrasted with the long-term average monthly flow (gray bar).



Bacteria

The bacteria monitoring results from five of the six Ohio River locations in June are in the attached graphs. ORSANCO's water quality criteria for the protection of human health during the contact recreation season are:

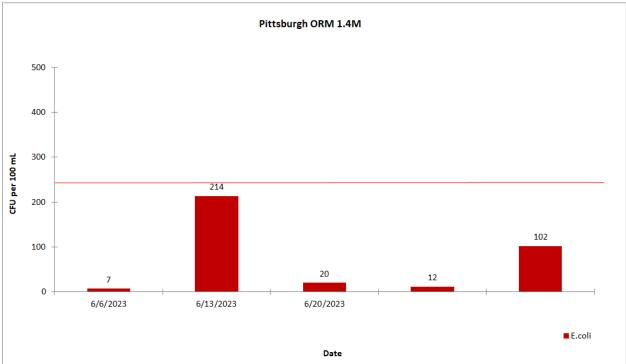
- *E. coli* count is not to exceed 240 CFU/100mL in more than 25 percent of samples. (*E.coli* is shown with a red line on the graph.)
- *E. coli* shall not exceed 130 CFU/100mL as a 90-day geometric mean, based on not less than five samples per month.

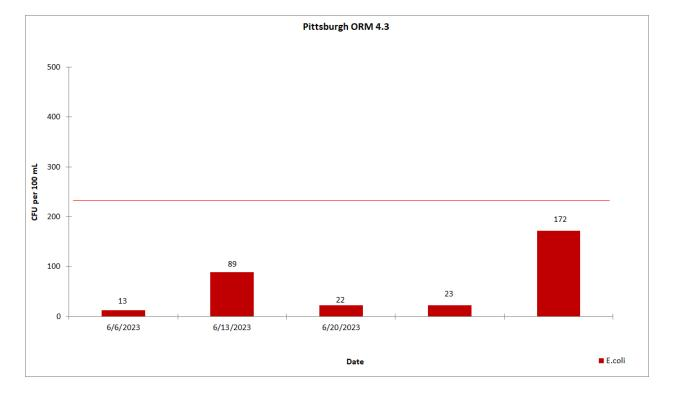
ORSANCO's water quality criteria for the protection of public water supply year round are:

• Fecal Coliform shall not exceed 2,000/100mL as a monthly geometric mean based on not less than five samples per month.

Pittsburgh

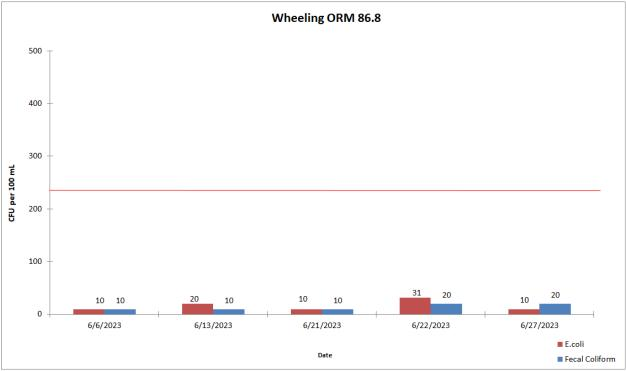
In Pittsburgh, ORM 1.4M and ORM 4.3M did not exceed the *E.coli* criteria for the month of June.

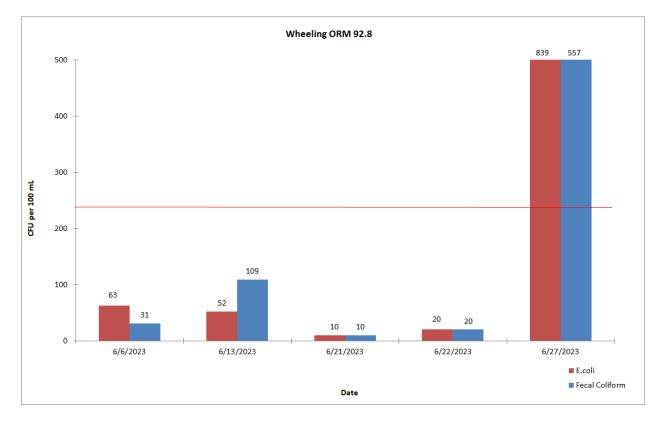




Wheeling

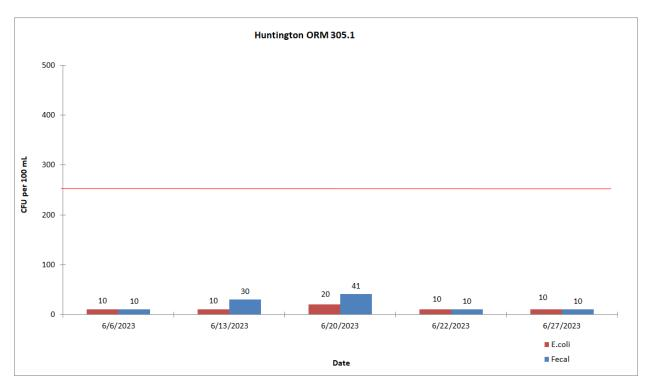
In Wheeling, ORM 86.8 did not exceed the *E.coli* criteria for the month of June. ORM 92.8 had one individual exceedance for *E.coli*.

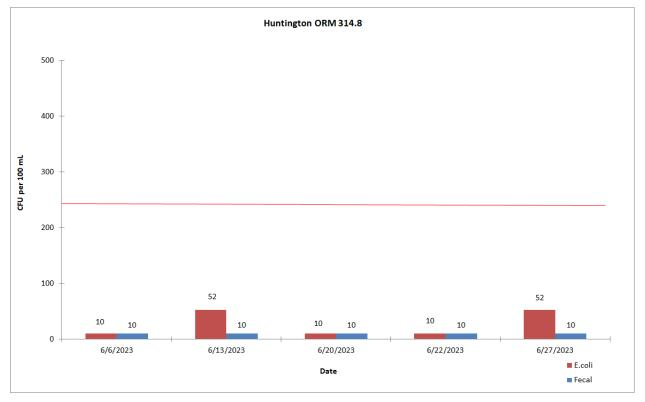




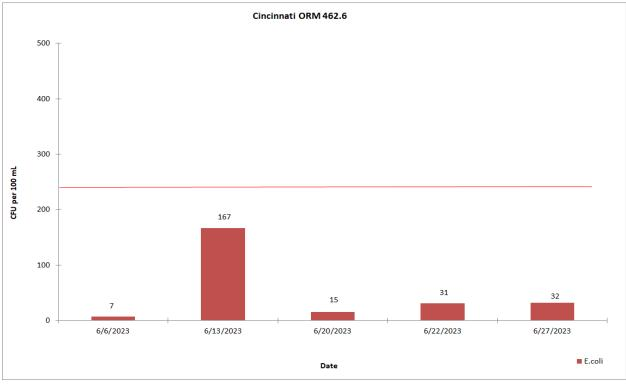
Huntington

In Huntington, ORM 305.1 and ORM 314.8 did not exceed the *E.coli* criteria for June.

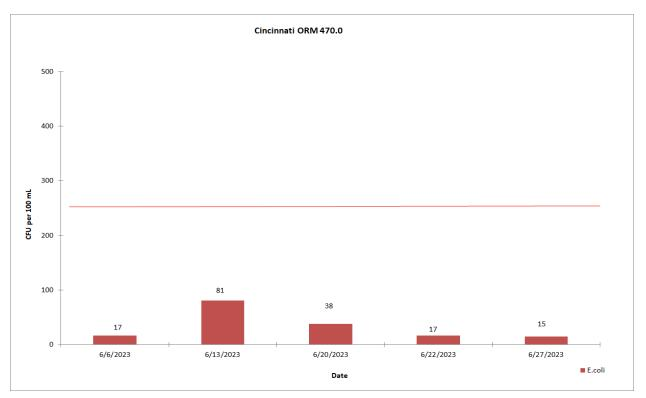


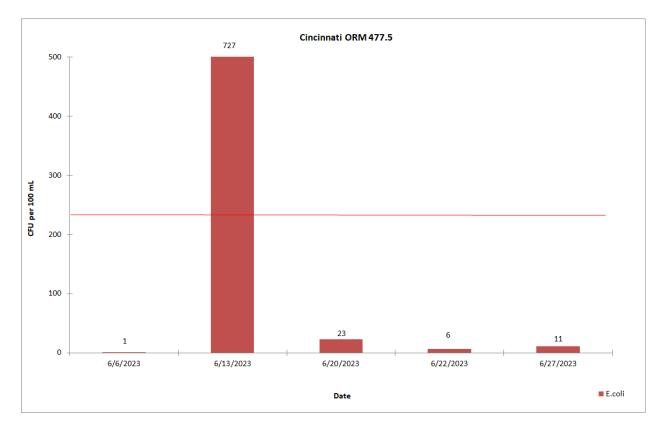


Cincinnati



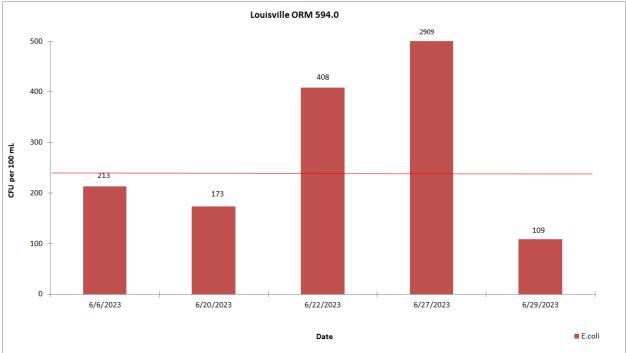
In Cincinnati, ORM 462.6 and ORM 470.0 did not exceed the *E.coli* criteria for June. ORM 477.5 both had one individual exceedance for *E.coli*.

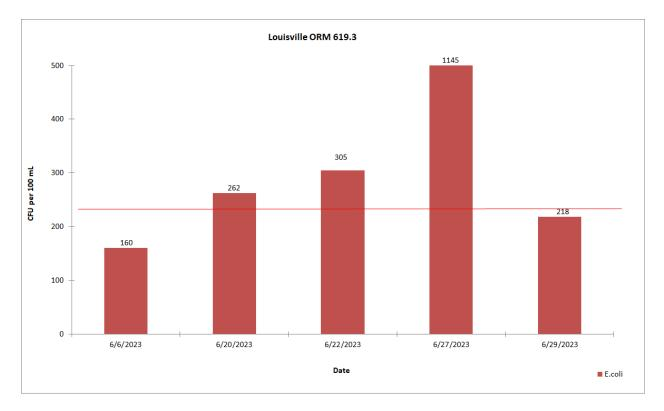




Louisville

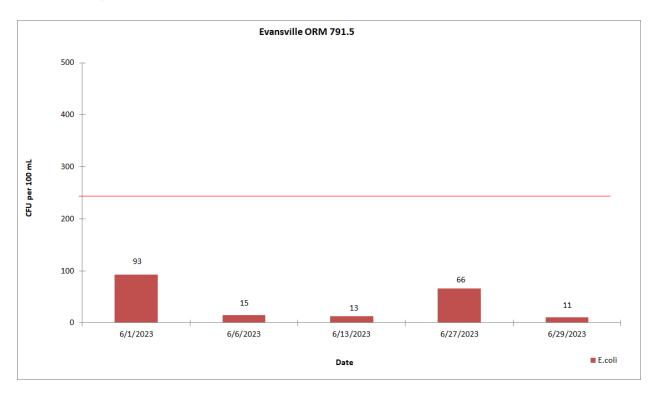
In Louisville, ORM 594.0 had two individual exceedances for *E.coli*. ORM 619.3 had three individual exceedances for *E.coli*.

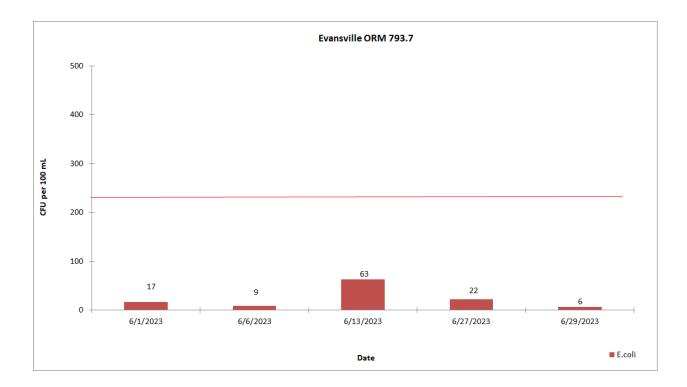




Evansville

In Evansville, ORM 791.5 and ORM 793.7 did not exceed the E.coli criteria for June.





Dissolved Oxygen and Temperature

A summary of the dissolved oxygen and temperature readings collected in June 2024 are displayed in the attached tables. During the months of May through October, ORSANCO interrogates eleven stations for dissolved oxygen (D.O.) and temperature data once per day, Monday through Friday, for the previous 24-hour period. This data is compiled in-house to produce a report showing the minimum, maximum and average of the acquired D.O. and temperature readings. ORSANCO's water quality criteria for the protection of warm water aquatic life habitat are:

- The minimum D.O. concentration shall not be less than 4.0 mg/L at any time.
- Average D.O. concentration shall be at least 5.0 mg/L for each calendar day.
- During the April 15 June 15 spawning season, a minimum D.O. concentration of 5.0 mg/L shall be maintained at all times.
- The monthly average of the daily maximum for June 1-15 is:
 - 78.8 °F at MP 0 to MP 341.
 - 83.5 °F at MP 341.1 to MP 606.8.
 - 77.6 °F at MP 606.9 to MP 981.

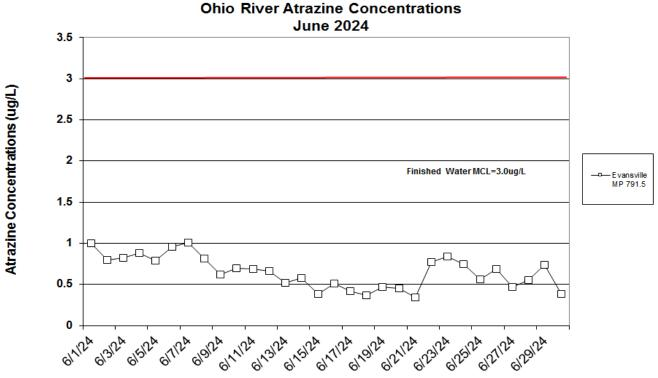
- The monthly average of the daily maximum for June 16-30 is: •
 - 87.0 °F at MP 0 to MP 341.
 - 87.0 °F at MP 341.1 to MP 606.8
 - 87.0 °F at MP 606.9 to MP 981.

There were no D.O or temperature violations.

Please click on the link below to be directed to the DO/Temperature tables for June 2024: http://www.orsanco.org/dissolved-oxygen-and-temperature

Atrazine

Evansville drinking water utility samples the Ohio River at their intake and analyzes for atrazine by immunoassay technique. Results for June 2024 are presented below. Evansville had two criteria violations of the Maximum Contaminant Level (MCL) of 3.0 ug/L set by the Safe Drinking Water Act for finished drinking water.



Date