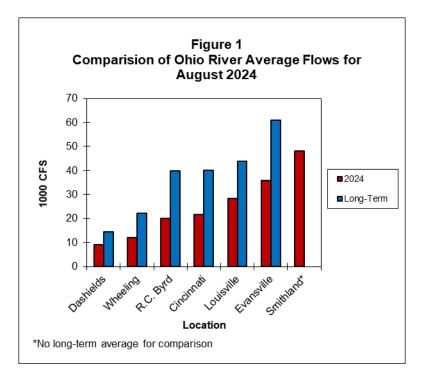
Monthly Quality Update August 2024



OHIO RIVER VALLEY WATER SANITATION COMMISSION

Flows

Average flows at seven Ohio River locations are displayed below. At each location the August 2024 average flow (red bar) is contrasted with the long-term average monthly flow (blue bar). Flows were significantly higher at all locations during the month of August.



Bacteria

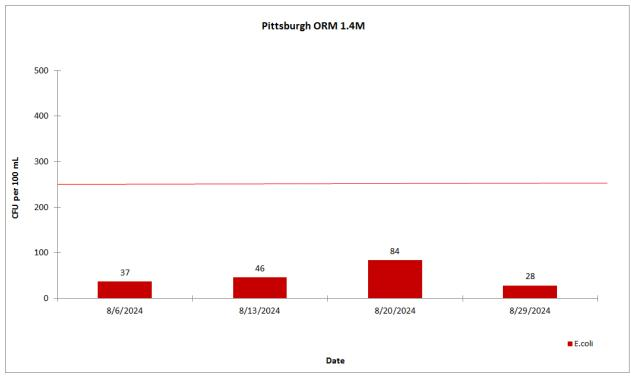
The bacteria monitoring results from five of the six Ohio River locations in August are in the attached graphs. ORSANCO's water quality criteria for the protection of human health during the contact recreation season are:

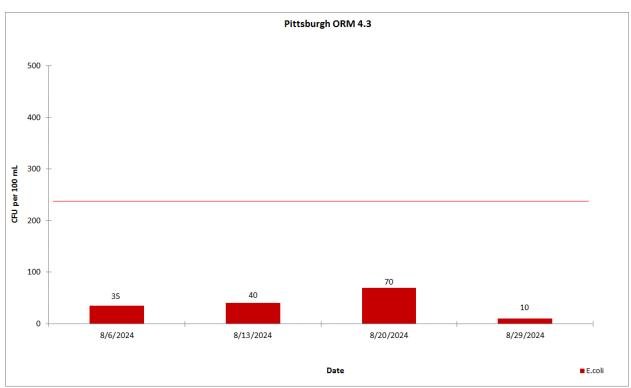
- E. coli count is not to exceed 240 CFU/100mL in more than 25 percent of samples. (E.coli is shown with a red line on the graph.)
- E. coli shall not exceed 130 CFU/100mL as a 90-day geometric mean, based on not less than five samples per month.

ORSANCO's water quality criteria for the protection of public water supply year round are:

• Fecal Coliform shall not exceed 2,000/100mL as a monthly geometric mean based on not less than five samples per month.

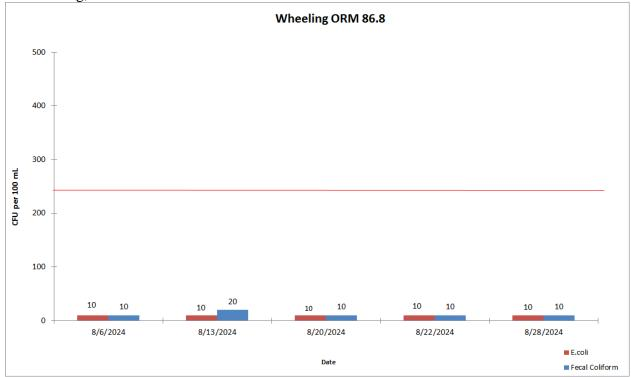
Pittsburgh In Pittsburgh, ORM 1.4 and ORM 4.3 did not exceed the *E.coli* criteria.

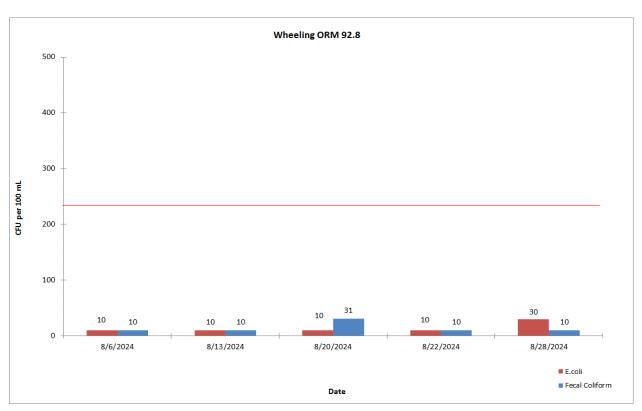




Wheeling

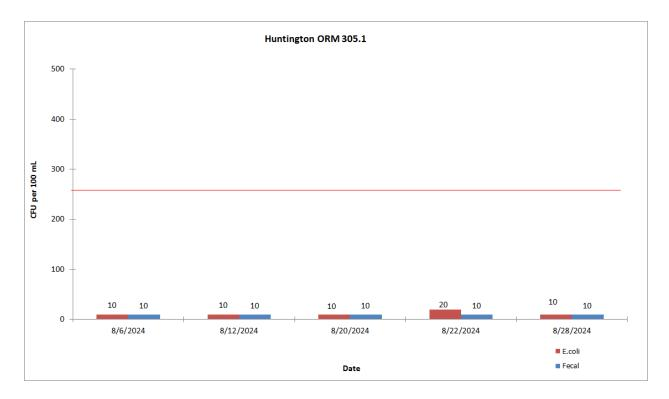
In Wheeling, ORM 86.8 and ORM 92.8 did not exceed the *E.coli* criteria.

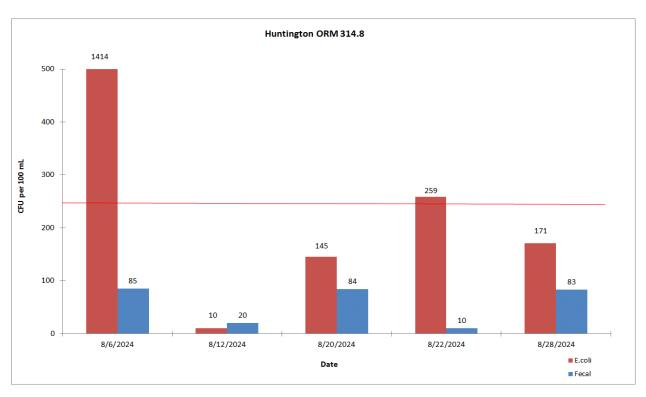




Huntington

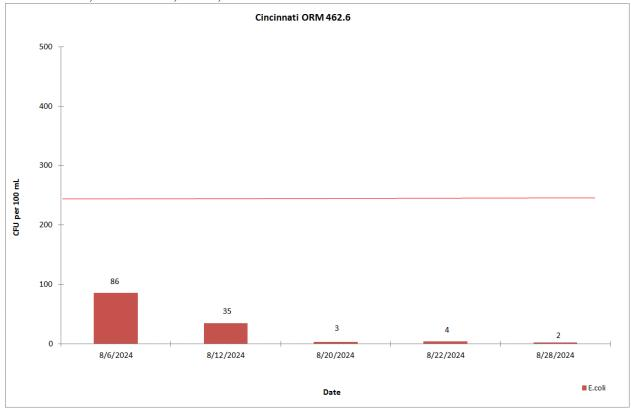
In Huntington, ORM 305.1 did not exceed the *E.coli* criteria. ORM 314.8 had two individual exceedances for *E.coli*.

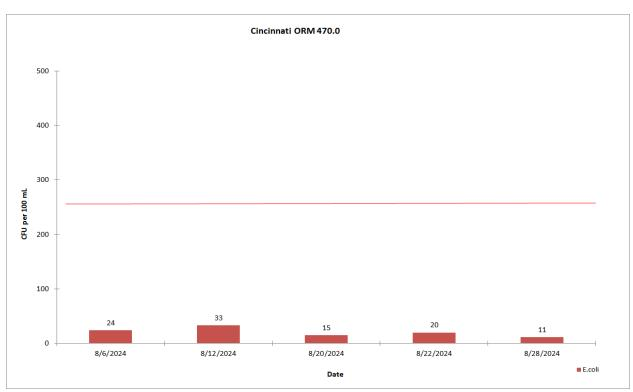


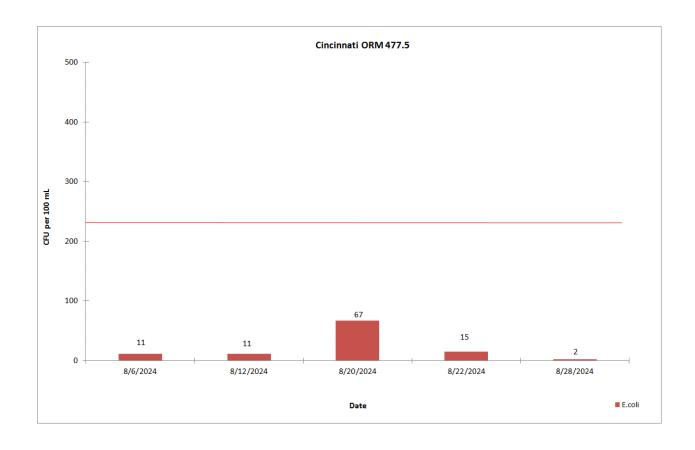


Cincinnati

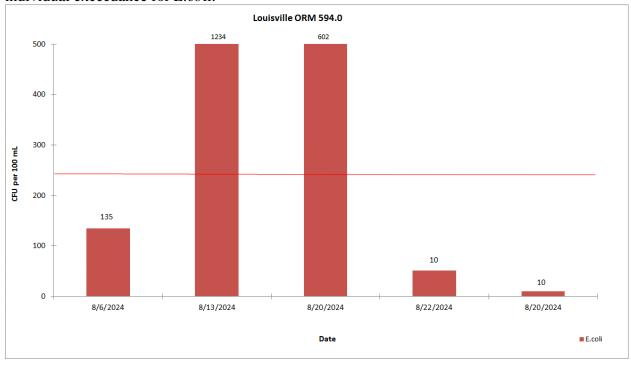
In Cincinnati, ORM 462.6, 470.0, and ORM 477.5 did not exceed the *E.coli* criteria.

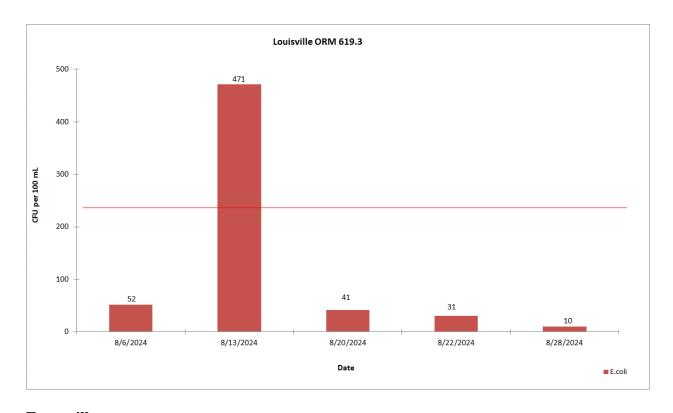




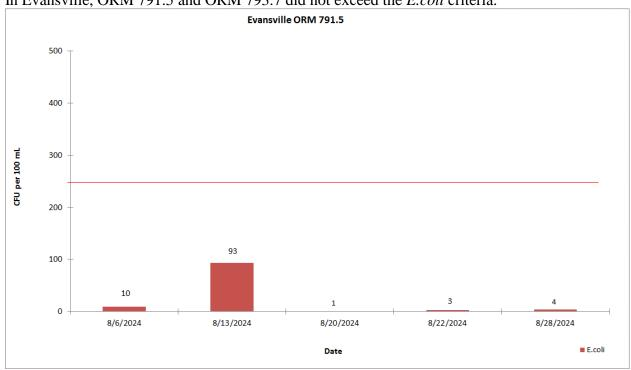


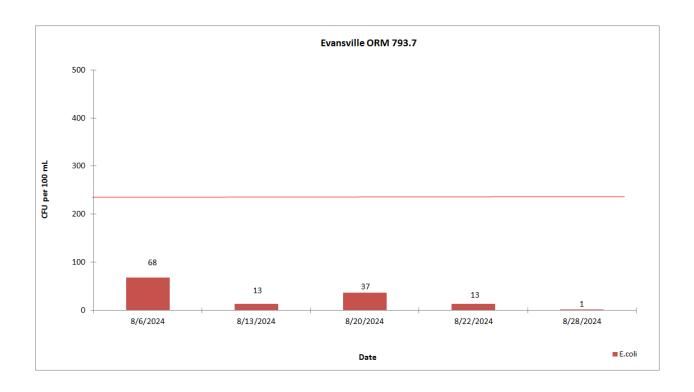
Louisville In Louisville, ORM 594.0 had two individual exceedances for *E.co*li. ORM 619.3 had one individual exceedance for *E.co*li.





Evansville In Evansville, ORM 791.5 and ORM 793.7 did not exceed the *E.coli* criteria.





Dissolved Oxygen and Temperature

A summary of the dissolved oxygen and temperature readings collected in August 2024 are displayed in the attached tables. During the months of May through October, ORSANCO interrogates eleven stations for dissolved oxygen (D.O.) and temperature data once per day, Monday through Friday, for the previous 24-hour period. This data is compiled in-house to produce a report showing the minimum, maximum and average of the acquired D.O. and temperature readings. ORSANCO's water quality criteria for the protection of warm water aquatic life habitat are:

- The minimum D.O. concentration shall not be less than 4.0 mg/L at any time.
- Average D.O. concentration shall be at least 5.0 mg/L for each calendar day.
- During the April 15 June 15 spawning season, a minimum D.O. concentration of 5.0 mg/L shall be maintained at all times.
- The monthly average of the daily maximum for August 1-31 is:
 - o 89.0 °F at MP 0 to MP 341.
 - 89.0 °F at MP 341.1 to MP 606.8.
 89.0 °F at MP 606.9 to MP 981.

Cannelton, Smithland, and Olmsted saw D.O. levels drop below the average of 5.0 mg/L.

There were no temperature violations for the month of August.

Please click on the link below to be directed to the DO/Temperature tables for August 2024: http://www.orsanco.org/dissolved-oxygen-and-temperature

Atrazine

Evansville drinking water utility samples the Ohio River at their intake and analyzes for atrazine by immunoassay technique. Results for August 2024 are presented below. Evansville had no criteria violations of the Maximum Contaminant Level (MCL) of 3.0 ug/L set by the Safe Drinking Water Act for finished drinking water.

